

www.ijramr.com



International Journal of Recent Advances in Multidisciplinary Research Vol. 06, Issue 06, pp.4923-4931, June, 2019

RESEARCH ARTICLE

NEW TREND OF COMPRESSED SENSING TECHNIQUE DIRECTED TOWARD INTERNET OF THINGS

^{*1}Ashraf Mohamed Ali Hassan and ²Walied El Nahel

¹Communication Department, Sinai University, Egypt ²Communication Department, October University for Modern Science and Arts, Egypt

ARTICLE INFO ABSTRACT Article History: The rising compressed sensing (CS) trend will scale back the amount of sampling rates that can match with the degree of knowledge gathered, which suggests that the redundant knowledge is rarely

Received 20th March, 2019 Received in revised form 03rd April, 2019 Accepted 26th May, 2019 Published online 30th June, 2019

Keywords:

Compressed Sensing, Wireless Sensor Networks, Knowledge, Internet of Things, Information Systems, Cluster.

INTRODUCTION

Researchers discovered that in data systems, Internet of Things (IoT) and many kinds of data contain a characteristic known as meagerness in conversion method that permits bound range of samples enabling capturing all needed data while there is no missing of data (LidaXu, 2011; Jun Zheng, 2011; Luigi, 2018 and Jarvis Haupt, 2008). IoT has been designed as an industrial revolution inside the data business (LidaXu, 2011 and Jun Zheng, 2011). IoT is considered to be a very large scale network of interfaced elements, and its enhancement relies on form of advanced techniques, like WSN and data sampling (Jun Zheng, 2011; Luigi Palopoli, 2018 and Jarvis Haupt, 2008).In IoT used data designs, an inexpensive datarecovery system is critical to arrange the information and data at IoTend points (Jun Zheng, 2011; Luigi Palopoli, 2011; Alphan Ulusoy, 2011 and Jongerden, 2010). An IoT will include thousands of freelance elements in which many designs are, concerned for information assortment, sending, and saving (Jun Zheng, 2011; Jarvis Haupt, 2008; Konstantinos Kakousis, 2010). In IoT, a fascinating information compression factor is extremely vital, that can't be taken by current methods while not presenting unacceptable interferences (Jerome Bobin, 2008 and Shancang Li, 2012).Furthermore, for many information compression solutions in IoT, three main issues should be obtained a solution: resolution, sensitivity, and reliability (Jun Zheng, 2011; Vehbi, 2011; Chuan Fu, 2011 and Sameer Kumar, 2011). Nodaway, a rising trend known as CS has been taken in consideration, with that the information or signals may be expeditiously sampled and recovered with abundant less

**Corresponding author:* Ashraf Mohamed Ali Hassan, Communication Department Sinai University, Egypt.

The rising compressed sensing (CS) trend will scale back the amount of sampling rates that can match with the degree of knowledge gathered, which suggests that the redundant knowledge is rarely nonheritable. It enables it to design complete and new applications with less number of resources needed in the trend that is directed toward Internet of things (IoT). CS and data reconstruction mix the independent recovery software and sensing to be represented as sparse signal that has a new trend to sample signal and data in info systems. This research paper illustrates the way where metallic element will offer new views into data sampling and reconstruction in wireless system and IoT. At the beginning, the metallic element trend was presented in respect of the sensing and transmission coordination throughout the network life. This can provide a compressed sensing method with minimization of costs. Then, a compressed sensing is planned for IoT, during which the tip points live, send, and save the sampled data. Then, Associate in nursing economical cluster-sparse recovery algorithmic program is planned for in-network compression directed toward a lot of correct knowledge recovery and lower efficiency. Performance is tested with regard to network scale. This can be done by using datasets nonheritable by a real-time readying.

Number of samples than Nyquist criteria (Luigi Palopoli, 2018; Jarvis Haupt, 2008; Jerome Bobin, 2008 and Hossein Mamaghanian, 2011). Metal depends on the facts that several styles of data have a characteristic known as scantiness in conversion method. The needed data may be get from these compressedly sampled signals moreover because the whole signals sampled by criteria of Nyquist (Maxim Raginsky, 2011). In (Jarvis Haupt, 2008), Haupt designed the compressed sensing for networked information in WSNs by taking in consideration the arranged information sources and their samples, sending, and saving.In (Fatemeh Fazel, 2011) Fazel projected a different saving compressed sensing for large information collecting in great device networks that is predicted to enhance the life-time of a wireless network. In (Scott Pudlewski, 2012). Pudlewski et al. used the metal approach to put together management of the data grouping rates to minimize the communication value and improve network capability. In (Hossein Mamaghanian, 2011) Mamaghanian designed metal for power-enhancement signals collecting in an exceedingly wireless object device network. This research paper considers a specific state of affairs that includes with arranged knowledge sources of data and their acquisition, sending, saving, and process during a large-scale IoT (LidaXu, 2011). This research paper gives an excellent challenge. It formulates the matter of information acquisition supported compressed sampling in IoT and WSNs. this can be the primary time to use compressed sampling theme in IoT with a theoretical basics. A CS-based info acquisition framework is planned for IoT, which includes the compressed sensing at IoT finish point, info sending over IoT, and accurate knowledge recovery at FC. In the following sections, we'll introduce a compressed sampling used data collecting theme, within which the compressed sampling is in a position to

supply a compressed sampling phase with low procedureprices. In Section 2, there is a tendency to present the most theme of data compression victimization compressed sampling. In Section 3, there is a tendency to propose a versatile data acquisition framework for IoT used on compressed sensing. Measurements of data acquisition and recovery square measure projected for IoT to illustrate the role of the projected techniques in Section 4. Section 5 gives the conclusions of the paper.

Compressed Sensing

Given a network that has n nodes, every node computes or generates data X_j , j = 1, ..., n. In a simple manner, let that each sample x_j is a data represented in the scalar form (for example temperature, pressure, *etc.*) and the gathered data is a vector $X = [x_1, ..., x_n]^T$, known measurements. These tests area unit arranged and can be taken over the network. IoT is also terribly giant, and the assortment of x at associate IoT point can be not good and dependent. But, compressed sampling theory makes it attainable to accurately reconstruct x supported an extremely compressed suburbanised activity of x [4], [19], [20].Using arithmetic parenthetically, suppose a discrete-time signal X in R_n. This signal are often delineated as an operate of an orthonormal basis of N ×1 vectors $[\Psi_i^N]$

$$X = \sum_{i=1}^{N} s_i \times \psi_i (1)$$

Where ψ is that the constant sequence of X. For simplification, we will write equation (1) in matrix type as $X = \psi \times S$ (where S is that the N×1 column vector and ψ is that the N×N matrix with ψ_i as columns). The signal encompasses a K-sparse growth if solely K of the entries in S are non-zero and (N - K) are zero. Real signals are typically compressible, which implies the sequence of coefficients decays quickly. It implies that the massive fraction of tiny coefficients will be thrown away while not abundant sensory activity loss. In order to live all the N coefficients of X, we are able to think about the M×1(M<N) column inner merchandise y between x and assortment of vectors $\{\Phi_j\}_{j=1}^M$:

$$\mathbf{y} = \Phi \times \mathbf{x} = \Phi \times \psi \times \mathbf{S} = \theta \times \mathbf{S} \tag{2}$$

Wherever $\theta = \Phi \times \psi$ is Associate in Nursing M×N matrix. Φ is named Associate in Nursing M×N activity matrix with \emptyset_j^T as rows. \emptyset is mounted and doesn't depend upon the signal, thus this method is non-adaptive. This is often a good purpose since if we tend to get a sturdy result from an activity matrix, we are able to apply this activity matrix Φ to any sorts of signals without fear regarding the steadiness. Figure (1) illustrates the method of compressed sensing.

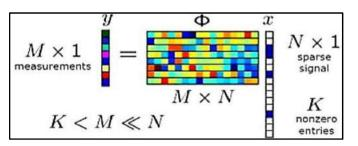


Fig. 1. Compressed Sensing measurement process

Compressed sensing is ready to live the information while not requiring any specific previous information (Jarvis Haupt, 2008; Richard, 2010; Emmanuel, 2008). The needed knowledge upon the full network will be recovered based on the tests as delineate in equation (1), giving its size M is way less than N (Xi Chen, 2011). In compressed sensing used WSNs and IoT, two options will be get for excellent knowledge analysis: (1) The compressed sampling used method is ready to figure hand in glove between the points, which indicates that the gathered or obtained knowledge by every point can be distributive processed even while not a fusion center (FC); (2) the information will be sampled and recovered while not prior data. These two options build the compressed sampling easier to be utilized for applications wherever collecting knowledge is costly.

Constraints for Compressed Sensing

Condition 1: Given a signal $\mathbf{x} = [\mathbf{x}_1, \ldots, \mathbf{x}_n]^T$ may be represented as a group of $n \times 1$ vector $\{\psi_i\}_{i=1}^n$ that is orthonormal, as a result this vector may be considered as signal that is known as sparse signal

$$X = \sum_{i=1}^{n} \theta_i \Psi_i, or, \theta = \Psi^T x(3)$$

Where θ is an $n \times 1$ vector which represents the coefficients vector, and $\theta_i = \langle x, \psi_i \rangle$; $\Psi = [\psi_1, \ldots, \psi_n]$ is considered to be the basis matrix. Given a unit k (k \Box n) nonzero weights in θ , then the signal may be defined as k-sparse. A signal could be compressible if it is diagrammatical with respect to a thin growth. Really, compressible signals square measure better than omnipresent which permits compressed sampling in several services like information acquisition, information compression, network secret writing, et al. (Chong Luo, 2010). The thin signal or information is tested by sampling signal with samples (m) from the operator Φ , hence Eq.(3) is rewritten as

$$y = \Phi x = \Phi \Psi \theta = A\theta (4)$$

In which $\Phi = [\phi_1, \phi_2, \dots, \phi_m]^T$, $A = \Phi \Psi$, $k \le m \square$ n, and the n \times 1 vector x is compressed into associate degree m \times 1 measure vector y. Eq.(4) indicates several to associate degree infinite variety of results. so as to seek out the sparsest answer, it shall be simply resolved as associate degree improvement drawback by increasing "measurement of sparsity" whereas at the same time satisfying Eq.(3). To seek out a singular thin answer of equivalent weight.(3), the measure matrix has to be with success designed (Jarvis Haupt, 2008; Richard Baraniuk, 2008; LihiZelnik-Manor, 2011; Michael, 2012):

Condition 2: The coherence for two vectors Φ_i and ψ_k can be described as

$$\mu = \max|\langle \Phi_i, \Psi_k \rangle| \tag{5}$$

The lower the μ is, the incoherent Φ and Ψ are large. In compressed sampling point of view, signal may be sampled as $y = \Phi x = \Phi \Psi \theta$. The essential of compressed sampling has two-issues: (1) knowledge is compressible, solely many keys of θ have a big amplitude; x is then nearly entirely determined from solely many keys θ ; (2) tests are incoherent: The measuring matrix $A = \Phi \Psi$ is incoherent. In another meaning,

the knowledge designed by many keys of θ can unfold everywhere the m keys of y. every sample y_k contains a bit of knowledge of every important key of x.To can seek out the distinctive distributed answer, it's crucial to build a measure matrix that agrees with conditions like mathematical space property, restricted isometry property (RIP) (Richard Baraniuk, 2008).

Condition 3: Given m-by-n testing matrix Φ , Richard Baraniuk it is supposed to agree with the RIP (Restricted Isometry Property) or some coherence characteristic of degree K to seem for distributed solutions if there exists a zero $<\delta_k < 1$ at the same time for all k-sparse signal x $\Box R^n$

$$(1 - \delta_k) \frac{m}{n} \|x\|_2^2 \le \|\Phi x\|_2^2 \le (1 + \delta_k) \frac{m}{n} \|x\|_2^2 \tag{6}$$

Recovery Algorithms: RIP may be one in all the given constraints for accurately recovering the compressed signals that ensures close to optimal recovery of the answer of equivalent weight. RIP needs that the recovery algorithmic rule can note the sparest vector. As luck would have it, this downside may be simply resolved. For Eq.(3), the unknown k-sparse x may be reconstructed exactly by finding equivalent weight.(7)

$$\min_{\theta} \|\theta\|_{p} s.t. y = \Phi \Psi \theta(7)$$

Where $\|.\|_{p} = (\sum_{i=1}^{n} |.|)^{1/p}$ various solutions have incontestible that $\ell_p(0 agrees with RIP constraint. For <math>\ell_1$, the restricted isometry constants agree with $\delta_k < 1$, that might ensure the recovery conditions. The recovery of x is often seen as a linear or biconvex programming downside and lots of ways area unit obtainable to easily solve this sort of issues. Extensive analysis work is created to develop numerous sparse reconstruction algorithms, during which there square measures typically two teams of strategies to make the distributed reconstruction. One is convex relaxing-based reconstruction algorithms, like the renowned basis pursuit (BP) that objected to decrease resolution of the $\ell 1$, Dantzig Selector, then on; Another cluster of usually utilized algorithms square measure greedy pursuit algorithms used mostly reconstruction algorithms. Compressive Sensing Matched Pursuit (CoSiMP), mathematical space Pursuit (SP). Each of the protrusive programming-based and statistic greedy-based algorithms have benefits and drawbacks once performed on totally different services. An advantage of the statistic greedy algorithms is that it will provide good approximation with a small convergence rate. In the same time, the hogged programming-based algorithms have much better recovery accuracy. In distinction to BP, basis pursuit de-noising (BPDN) has good de-noising evaluation (Michael, 2012; Zhaorui Liu, 2011; Blumensath, 2009; Arian Maleki, 2010).

Noise and Recovery Accuracy in Compressed Sampling: In observe, because the information has error, LASSO is ready to reduce the standard add of sq. noises, with a certain on the addition of absolutely the worth

$$\min_{\theta} \|\theta\|_1 s.t. \ \Phi^T (y - \Phi \Psi \theta) \le \lambda_1(8)$$

Actually, Eq.(8) may be simplified as a punished least squares calculation drawback

$$argmin \|y - \Phi \Psi \theta\|_2^2 + \lambda_2 \|\theta\|_1(9)$$

By fittingly selecting constants λ_1 and λ_2 , Eq.(9) can be analyized. As the result, it's doable to recover the compressed signals while not needing previous information once the signals square measure compressible over some domains. One can recover the distributed vector θ from less dimension y mistreatment the recovery software discussed higher than and the compression ratio is often outlined as

$$\rho = \frac{\|\mathbf{x} - \bar{\mathbf{x}}\|_2^2}{n} (10)$$

Cs- Based Design in WSN and IOT: In this part of the paper, a compressed sampling design for signal or knowledge obtaining in WSNs and IoT are going to be presented. It gets continuous packets group of information in the given duration. The compressed sensing IoT (CSI) system determines all parts of elements as IoT points, as illustrated in Fig.2. CSI consists of 3 stages: (1) the planning of compressed sampling data endpoint (CSIE), that objected to minimize the frequency and also the variety of measurments while notgetting ride of the essential knowledge; (2) The compressed knowledge delivery theme, compressed knowledge is send to IoT networks to minimize the obtained knowledge interference and communication burden; and (3) knowledge recovery and analysis at fusion center(s).

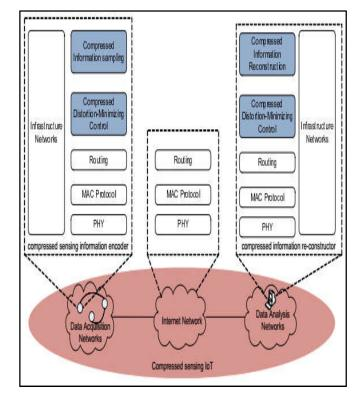


Fig. 2. Compressed sensing over IoT

System Design: The main objective of wireless systems is to can obtain the data concerning the important events. The knowledge acquisition networks typically carries with it three essential modules: (1) data sampling system, which may observe and compressively sense the signals; (2) Compressed sensing, the devices sense data that are prepared and send through the wireless systems; and (3) Recovery algorithms, the device accurately recovered the initial signal from the compressed measurements. Sampling might result in overlapping in signal recovery once the activity matrices aren't

accurately chosen. The compressed sensing criteria usually needs the projection matrix to be random, although in apply researchers have typically discovered that constant plan may be utilized in alternative standard sampling situations (Jun Zheng, 2011). During this section, we tend to summarize the signals or information that's gathered by three models. Pointreliable signal or knowledge obtaining: every point obtains i.i.d. signals. During this state of affairs, the fewer samples of the signal can be wont to scale back the frequency while not degenerating the recovery evaluation. A k-sparse signal x $\in \mathbb{R}^n$ is often fully delineated by the k vanished components. x are often tested and a measuring vector y are often acquired. The sampling method can be delineated as atomic weight.(11)

 $y = Ax + \epsilon(11)$

In which A denotes associate degree m-by-n activity matrix and ϵ is error. The advantages of this method are: (1) the quantity of measurements obtained by every point may be considerably minimized while not losing the recovery accuracy; (2) it's going to cause the reduction of communications over the networks; and (3) the computation value at points may be minimized. Cooperative signal or data obtaining between points: In networks (WSN, IoT, etc.), the sampled ycan be represented as

$$y = [y_1, \dots, y_m]^T = \sum_{j=1}^n A_{i,j} x_j(12)$$

Where Loloish are often simply described as a linear combination of the sparsely described signal x_i. Each point is in a position to cypher x_i by multiplying the corresponding part of matrix A_{i;j}, which may be created by selecting the keys as i.i.d realizations from some chance distribution (Jun Zheng, 2011). Then randomized gossip is employed to combination the $A_{i;jxj}$ on a fusion center. By this manner, y is obtainable. Accord softaware-used signal or knowledge obtaining through wireless systems: in an exceedingly sensible network, most points keep a sleeping mode supported a predefined mechanism (Qing Ling, 2010). According to that, it's important to take this example into thought for signal acquisition or knowledge assortment. Take in consideration a network with n points at location (i = 1, ..., n) is observation multiple process, suppose that $N_a(t)$ nodes area unit in refresh state and $N_s(t)$ points area unit in sleep state at time t. Let x_i indicate the supply worth at p_i , $i \square n$. Then test Loloish of point i are often described as

$$y_i = \sum_{j \in \mathbb{N}} A_{j,i} \, x_j + \epsilon_i \quad (13)$$

In which $A_{i;j} = A_{j;l}$ is that the effect of this process on detector node p_i , and ϵ_i is that the uncontrolled measure error of zero mean. Thus x is distributed and $A_{i;j}$ are often learned throughout the network preparation stage.

Suppose that the effect of $A_{ji} = \text{zero}$, if the gap from j to i is greater than the communication vary. Then the test y_i becomes $y_i = x_i + \sum_{j \in n} A_{j,i} x_j + \epsilon_i$ furthermore, for the refresh points within the network, we note $y_a = \Phi Ax + \epsilon_a$ (14)

In which A is that the n×n matrix with (i, j)-th part being (Ai;j), Φ is that the m×n measure matrix that choses the m rows of A akin to the refresh sensors, and y_a and ϵ_a area unit the m×1 measure vector and error vector, severally. In

compressed sensing theory, we have a tendency to aim to reconstruct the $n \times 1$ sparse signal vector x from m tests. This will be solved as an improvement drawback

$$\sum_{x=1}^{\min} ||Ax - b_a||_2^2 + \lambda_2 ||x||_1 s.t. \quad x \ge 0$$
(15)

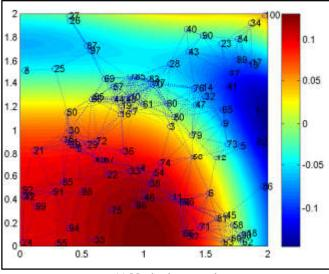
Suppose N_i indicate the neighboring points of i. Let every active detector indicates the signal x_i at its own index also as the signals x_k taking place at its inactive neighboring node $\forall k \in \text{metal} \cup N_i$. This implies point i saves its activity x_i and k_2N_i . As the result Eq.(15) will be rewritten as

$$\min\sum_{i\in N_a} (y_i - x_i^{(i)} - \sum_{k\in N_s \cup N_i} A_{k,i} x_k^{(i)} - \sum_{j\in N_a} A_{k,i} x_j^{(j)})^2$$
(16a)

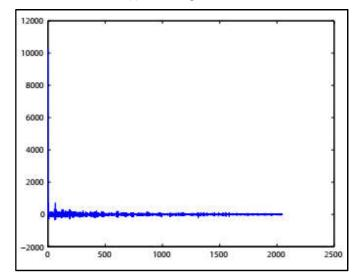
$$s.t.x_i^{(i)} \ge 0, \forall \in N_a \tag{16b}$$

$$x_k^{(i)} \ge 0, \forall k \in N_s \cup N_i \tag{16c}$$

Sparse Representation: The CSIE samples the first info supported compressed sensing theory so give the samples through CSI. The frequency is decided during this method, whereas the activity matrix is pre-chosen and distributed between the transmitter and receiver.



(a) Monitoring scenario



(b) Sparse representation of monitoring data Fig. 3. The compressibility of network

Fig.3 illustrates Associate in Nursing example of compressed sensing used spatially correlate knowledge obtaining network, wherever DWT is utilized for sparsification. Actually, the nonsparse information in Fig.3(a) will simply be sparsely delineate over a moving ridge basis as illustrated in Fig.3(b). In IoT, remote information assortment includes specific collections that often offer redundant information. A large framework, allow us to think about that N observations of identical observation space area unit available: $\{y_i\}(i = one, \dots, N)$ specified by

$$y_i = A_{\Lambda i} x + n_i \tag{17}$$

Where $\{A_{\Lambda i}\}(i = 1, \dots, N)$ square measure N freelance random submatrices of Φ with $Card(\Lambda i) = M$. it's clear that x can be reconstructed from the N compressed observations i=1;:::;N. In step with relative atomic mass.(5), we have a tendency to propose a substitution decomposition resolution with the subsequent

$${}^{min}_{\theta} \|\theta\|_1 s.t. \qquad \sum_{i=1}^{N} \|y_i - A_{i,j}\theta\|_2^2 \le \epsilon \qquad (18)$$

It can be rewritten in the given form

$$\sum_{\theta i=1}^{\operatorname{argmin}} \left\| y_i - A_{i,j} \theta \right\|_2^2 + \lambda_2 \|\theta\|_1$$
(19)

For a detector network, information is made of N readings $i=1;\cdots;N$

$$\sum_{\theta i=1}^{\min} \|y_i - \Phi_i \Psi \theta\|_2^2 + \lambda_2 \|\theta\|_1$$
 (20)

In which λ_2 may be a regularization parameter, that may be compromise between the thin illustration of signals and reconstruction accuracy.

Noise Model, Communication Load and Reconstructed Accuracy: This section can explain the error model in compressed sampling. For compressed drawback the measure error will be sculptural as

$$y = Ax + \epsilon \tag{21}$$

In which $y \square R^n$ is that the measuring, $A \square R^{m \times n}$ is that the testing matrix, and ϵ is supossed to be a mathematician random vector with i.i.d. elements. Let I_m is an identity matrix of size m, for the normalized measuring matrix A = [Ai;j], every element here is supposed to be distributed as $Ai;j \sim N (0, 1/m)$, $i = 1, \ldots, m$, and $j = 1, 2, \ldots, n$. Similarly, the input error model are often given by

$$y = A(x + \epsilon) \tag{22}$$

Where $\epsilon \sim N(0, In)$ could be a mathematician random vector with i.i.d elements. In multihop networks, the random projection of sensing information will be calculated and delivered to each set of points employing a gossip or agreement scheme, or they may be delivered to FC(s) victimization agglomeration and aggregation techniques (Jun Zheng, 2011). In WSNs or IoT, the points send packets asynchronously, which result in collision of packets at the entryway or FC (Fatemeh Fazel, 2011). If one or additional bits during a packet are in error, then a packet can be in error, and therefore the likelihood of a packet in error are often described as (FatemehFazel, 2011 and David Wang, 2010).

$$P_E = 1 - (1 - P_e)^L (23)$$

where alphabetic character denotes the likelihood of bit error and L denotes the number of bits of per packet that is said to the SNR, e.g., alphabetic character = $1/2e^{-SNR}$ for DPSK. For associate IoT network (or WSN) with N points, we tend to suppose that the coming of helpful packets tracks a Poisson method in an efficient mean arrival frequency at FC.

$$\sigma = \frac{N(1 - e^{\eta T})e^{-2N\eta T_P}(1 - P_E)}{T} (24)$$

In which η indicates the common packet-generation-rate at a point, T indicates information frame assortment duration, and T_p indicates the packet period (FatemehFazel, 2011 and Shaoting Zhang, 2012). Then, the amount of helpful packets for the recovery rule is delineate as

$$Prob\{K(\eta,T)=K\}=P_K(k;\eta,T)=\frac{(\eta T)^K}{K!}e^{-\sigma T}(25)$$

In IoT and WSNs, communication burden could be a major concern for decentralized formula style. Within the projected trend, points have to be compelled to exchange intermediate data in every iteration, which may be done via native broadcasting. In follow, it's important to accurately recover the compressed knowledge, and therefore the reconstruction accuracy shall be assessed used mostly on the network objective (Weihua Wang, 2017 and Kapetina, 2017). The accuracy of reconstruction is set by the reconstruction formula, the communication vary, and the collected knowledge that may contain adequate data.

Adaptive Cluster Sparse Representation and Recovery Algorithm: The sensing information in IoT or WSNs typically exhibits a definite rank of correlation, thus there's giant space to compress sensing reports to cut back transmissions. In this section we'll introduce Associate in Nursingadjustive cluster thin recovery algorithm by taking each the exiguity and correlation of information into thought. truly the correlation of information is often ignored by most pre-existing metallic element reconstruction algorithms. At first, we tend to introduce a meaning for adjustive cluster exiguity as.

Condition 4: Cluster-sparse. If a symptom x is represented with $k \square$ n nonzero parts, these k nonzero parts is clustered into c \Box clusters. If the dimensions of all clusters are one, then the c cluster-sparse representation of signal is precisely the normal k-sparse illustration. The 'adaptive' implies that the quantity of clusters. c could also be unknown and it changes dynamically. it's obtained according to the geodesic distance between 2 neighboring samples as delineated in formula one. The previous data about signal is that x is adaptively clustersparse, which is not necessary to span all k-dimensional topological space within the union Ω_k that's utilized in typical compressed sensing. Actually, the cluster-sparse illustration will considerably decrease the degree of signals than in ksparse case. By doing thus, the less number of measuring variety m is weakened for study signal reconstruction (Jun Zheng, 2011 and Richard, 2010). It is obvious that clustersparse theme will scale back the number of tests needed for study signal recovery to $m = O(k + c \cdot \log (North Carolina))$. Compared with the number of tests m = O(klog(nk)) that's nonheritable by conventional cesium recovery algorithmic rule, it considerably enhances the softness of signal. In this part we'll introduce Associate in Nursing reconciling cluster distributed reconstruction algorithmic rule (ACSRA), which might higher balance the factors of the parts and calculation quality between giving algorithms like CoSaMP and dynamic group distributed (DGS) (Shaoting Zhang, 2012).

Algorithm 1: Adaptive cluster sparsity sensing Input: $\mathbf{x} \in \mathbb{R}^n$, k, $N_x \in \mathbb{R}^{n \times \tau}$, $\omega = \{w(i, t)\} \in \mathbb{R}^{n \times \tau}$, τ Output: support set of supp(x, k): Γ for $i = 1 \cdots c$ do $| \mathbf{for} t = 1 \cdots \tau$ do $| w(i,t) = min||x_i - \sum w_{ij}x_j||$, $s.t. \sum w_{ij} = 1$; end $z(i) \leftarrow \sum_{t=1}^{\tau} w^2(i, t)N_x^2(i, t) + x^2(i)$; end $\Omega \in \mathbb{R}^n \leftarrow$ the indices of the k largest elements in z; for $i = 1 \cdots n$ do $| \Gamma(i) = \Omega(i)$; end return $supp(\mathbf{x}, k) \leftarrow \Gamma$;

In observe, it's troublesome to get the sparseness variety k in signal recovery. As luck would have it, in several sensible applications, the sparseness variety might vary from k_{min} to k_{max} (Shaoting Zhang, 2012; Weihua Wang, 2017; Kapetina, 2017). In incessantly signal acquisition, the $[k_{min}, k_{max}]$ are often estimated betting on the sparseness of signal. The step size can be the acquisition resolution. Let Δ_k indicates the step size of sparseness variety and therefore the reconstruction of signal or knowledge will be obtained by rule a pair of, within which ϵ bounds the quantity of error within the signals.

Algorithm 2: Adaptive Cluster Sparse Recovery Algorithm (ACSRA)Input: $\Phi \in \mathbb{R}^{m \times n}, \mathbf{y} \in \mathbb{R}^m, [k_{min}, k_{max}], \bigtriangleup k$ Output: Recovered signal x^* .Initialization: l = 0, residual $\mathbf{y}^0 = \mathbf{y}$, Γ is set assupp(x), and $\Gamma = \varnothing, \mathbf{x} = \mathbf{0}, k = k_{min}$;repeatApply Algorithm 1 to find support set Γ^l withsparsity number k;update Γ ; $\mathbf{x}^l = \Phi_{\Gamma}^{\dagger} \mathbf{y}^l$; $y^{l+1} = \mathbf{y}^l$, $\Gamma^{l+1} = \Gamma^l$; $k = k + \bigtriangleup k, l = l + 1$;until $\mathbf{x}^{l+1} - \mathbf{x}^l \le \epsilon$; $\mathbf{x}^* = \Phi_{\Gamma}^{\dagger} \mathbf{y}^{l+1}$

Performance Evaluation: This part of the paper gives in depth performance results to illustrate the effectiveness of the projected thin signal reconstruction software in WSNs and IoT. At the beginning, a tiny low IoT network is designed to amass EKG signals, which might illustrate the essential characteristics of the projected rule. Then, an outsized IoT system is evaluated to illustrate the quantifiability of the decentralized rule.

Nodes-Dependent Signal Acquisition: For point-reliable signal or knowledge recovery in wireless sensor networks or IoT, we have a tendency to assume every node within the network can accumulate associate cardiogram signal that is incredibly found in biomedical networks. During this simulation, as signal source, the archive is given from the database at the University of California. We take into account seven real cardiogram signals database (SAX) from various

changes of objects. We make difference in the state of the recovery accuracy and recovery rate for various compressed reconstruction algorithms (Luisa, 2011 and Bharti Salsekar, 2018). All of them considerably minimize the size of sampling examination with typical Nyquist rate (Surekha, 2016; Mile Petkovski, 2006). Table 1 additionally illustrates the reconstruction noise and the CPU rates that utilized by the projected algorithmic rule for various tests and K-sparse cardiogram signals (Skander Bensegueni, 2018 and Surekha, 2018). Table I illustrates that the reconstruction accuracy of seven cardiogram signals in database, within which the 'Reconstruction Noise may he computed by (^ 2

$$\sqrt{\sum_{i=1}^N (\hat{x}_i - x_i)^2} / N.$$

It is obvious that once k is correctly chosen, the signals will be reconstructed utterly, but, the amount of samples is much less than that of Nyquist. For real time observation over WSNs or IoT, this theme will considerably cut back the power consumption and communication hundreds over the entire networks.

 Table 1. Datasets experiments parameter and reconstructed evaluation

No.	ECG Datasets	Size(N)	Recovery Error	CPU Time(s)
1	chfdb1	3450	0.0350	2.12650
2	chfddb2	3450	0.0260	1.50651
3	Istdb1	3450	0.1046	1.30632
4	Istdb2	3450	0.0671	1.47217
5	mitdb	5200	0.0416	2.69623
6	stdb	5200	0.1093	1.10079
7	xmitdb	5200	0.0119	2.42036

In the proposed experiments the tokenish M is 256. Truly we tend to relax this tokenish worth to 384 to get a lot of dependent results. It indicates solely 18.75% of the primary information has to be send over WSN, with which the primary signal will be absolutely recovered. According to this situation, the communication load over WSN will be ablated by 91.35%. For comparison's sake, we have a tendency to tested 3 ordinarily used recovery algorithms: GPSR, LASSO, OMP, and planned ACSAR by testing on the graphical record signal (chfdbchf -1) with length of 2048. The GPSR is planned for bound-constrained optimization to search out the thin answer that illustrates a quick and correct performance for knowledge with group of sparseness building, like image or continuous signals. LASSO is that the most well-known ℓ_1 step-down in atomic number 55, that performs well in a broad vary of conditions. The performance of OMP has proved to be essential in determination thin answer to reverse problem arising in overcomplete illustration. Fig.4(a) and 4(b) illustrate the initial cardiogram signal (chfdbchf - 1) has size of 2048 and its thin representation of cardiogram signal, that has 1974 keys less than 0.5. Fig.5(a), (b), and (c) compare the recovered ECG signals by the algorithms GPSR, LASSO, and OMP that are wide employed in compressed sensing reconstruction; Fig.5(d) gives the recovered cardiogram signal by projected ACSAR. The average reconstructed noises are illustrated in Fig.5 (a), (b), and (c) are 0.3883, 0.2634 and 0.3239, severally. The typical reconstructed noise of projected ACSAR illustrated in Fig.5 (d) is 0.0878. It is obvious that projected reconstructed algorithmic rule will provide additional correct evaluation than GPSR, LASSO, and OMP once identical tests are utilized.

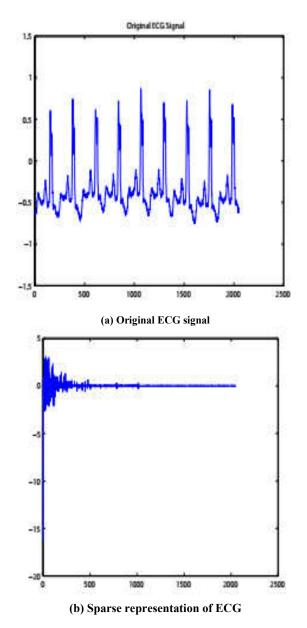


Fig. 4. ECG signal and its' sparse representation (chfdb chf-1)

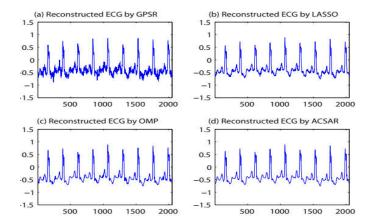
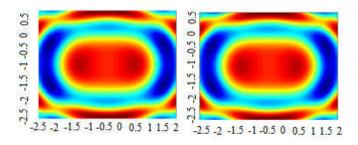


Fig. 5. ECG original signal (*chfdbchf*-1) and reconstructed signals with GPSR, LASSO, OMP and ACSAR (*k* = 74; *M* = 512)

Cooperative Signal and Data Acquisition: To demonstrate the signal recognition method, we have a tendency to use a WSN to know a 5×5 unites as illustrated in Fig.6 (a) and 6 (b). Every node obtains a measuring that can be the humidness or pressure. Actually, the Fourier rework of the tests illustrates a distributed shape with scantness k = sixteen. For a 1000s duration, a size of the packet L = one thousand bits, and a length of the packet Tp = 0.5s. Packets area unit transmit to the fusion focus at a touch rate of 5kbps and a packet noise chance alphabetic character = 0.1. Every point samples the surroundings with a caesium design and transmits the measurements to the FC. Once FC accepts the projections for compressed signals of measurements from the points, the signal at every point is recovered by exploitation the planned ACSRA formula. Using the planned ACSRA formula, a compressible rate of twenty sixth is acquired, and the recovered map is out there in Fig.6 (b) during which the original signals is recovered with great chance as large as ninety fifth.



(a) Original map of the sensing area. (b) Recovered map of the sensing area

Fig. 6. The original map and recovered map with ACSRA algorithm

Conclusions

In this paper, there is a tendency to first project a compressed sensing design for WSNs and IoT. This paper however presented the design that might be used to recover the distributed into a spread of knowledge systems. The compressed sampling design can be considered as an excellent technique for compressible signal and knowledge in data systems by using a useful information meagerness data, that enables new information and knowledge collecting paradigm in networks and information systems. This trend has illustrated that compressed sampling is an excellent knowledge obtaining tool for keeping power and communication resources in WSNs and IoT. It supports the association between scientific theory and compressed sampling. As a part of the current issue, the most effective doable compressed sampling recovery schemes is introduced over data devices.

REFERENCES

- Alphan Ulusoy, Ozgur Gurbuz, and Ahmet Onat, "Wireless ModelBased Predictive Networked Control System Over Cooperative Wireless Network", *IEEE Transactions on Industrial Informatics*, vol.7, no.1, pp.41-51, 2011.
- Arian Maleki and David L. Donoho, "Optimally Tuned Iterative Reconstruction Algorithms for Compressed Sensing", *IEEE Journal of Selected Topics in Signal Processing*, vol.4, no.2, pp.330-341, 2011.
- Bharti Salsekar, "Filtering of ECG Signal Using Butterworth Filter and its Feature Extraction", *International Journal of Engineering Science and Technology*, Vol. 4, PP. 1292-1298, 2018.
- Carlo Caione, DavideBrunelli, and Luca Benini, "Distributed Compressive Sampling for Lifetime Optimization in Dense Wireless Sensor Networks", *IEEE Transactions on Industrial Informatics*, vol.8, no.1, pp.30-40, 2012.

- Chong Luo, Feng W, Jun Sun, and Changwen Chen, "Efficient Measurement Generation and Pervasive Sparsity for Compressive Data Gathering", *IEEE Transactions on Wireless Communications*, vol.9, no.12, pp.3728-3738, 2010.
- Chuan Fu, Guoqing Zhang, Jing Yang, and Xiaona Liu, "Study on the contract characteristics of Internet architecture", *Enterprise Information Systems*, vol.5, no.4, pp.495-513, 2011.
- David Wang, Jun Liu, and Rajagopalan Srinivasan, "Data-Driven Soft Sensor Approach for Quality Prediction in a Refining Process", *IEEE Transactions on Industrial Informatics*, vol.6, no.1, pp.11-17, 2010.
- Emmanuel J. Candes and Michael B. Wakin"An Introduction To Compressive Sampling", *IEEE Signal Processing Magazine*, vol.25, no.2, pp.21-30, March 2008.
- FatemehFazel, Maryam Fazel and Milica Stojanovic, "Random Access Compressed Sensing for Energy-Efficient Underwater Sensor Networks", *IEEE Journal of Selected Areas in Communications*, vol.29, no.8, pp.1660-1670, September 2011.
- HosseinMamaghanian, Nadia Khaled, David Atienza, and Pierre Vandergheynst, "Compressed Sensing for Real-Time Energy-Efficient ECG Compression on Wireless Body Sensor Nodes", *IEEE Transactions on Biomedical Engineering*, vol.58, no.9, pp.2456-2466, September 2011.
- Jarvis Haupt, Waheed U. Bajwa, Michael Rabbat, and Robert Nowak, "Compressed Sensing for Networked Data: A different approach to decentralized compression", *IEEE Signal Proceesing Magazine*, vol.25, no.2, pp.92-101, 2008.
- Jerome Bobin, Jean-luc Starck, and Roland Ottensamer, "Compressed Sensing in Astronomy", *IEEE Journal of Selected topics in Signal Processing*, vol.2, no.5, pp.718-727, October 2008.
- Jun Zheng David Simplot-Ryl Chatschik Bisdikian Hussein T. Mouftah, "The internet of things", *IEEE Communications Magazine*, vol.49, no.11, pp.30-31, 2011.
- Kapetina,M.N. M.R. Rapaicy and Z.D. Jelicic, 2017. "Two Stages Adaptive Estimation of Irrational Linear System", *International Journal of Electronics and Communications*, Vol.(76), PP.111-118, 2018.
- Konstantinos Kakousis, Nearchos Paspallis, and George Angelos Papadopoulos, "A survey of software adaptation in mobile and ubiquitous computing", *Enterprise Information Systems*, vol.4, no.4, 2010.
- LidaXu, "Information Architecture for Supply Chain Quality Management", *International Journal of Production Research*, vol.49, no.1, pp.183-198, January 2011.
- LidaXu, "Enterprise Systems: State-of-the-Art and Future Trends", *IEEE Transactions on Industrial Informatics*, vol.7, no.4, pp.630-640, 2011.
- LihiZelnik-Manor, Kevin Rosenblum, and Yonina C. Eldar, "Sensing Matrix Optimization for Block-Sparse Decoding", *IEEE Transactions on Signal Processing*, vol.59, no.9, pp.4300-4312, 2011.
- Luigi Palopoli, Roberto Passerone, and Tizar Rizano, "Scalable Offline Optimization of Industrial Wireless Sensor Networks", IEEE Transactions on Industrial Informatics, vol.7, no.2, pp.328-329, 2018.
- Luisa F. Polania, Rafael E. Carrillo, Manuel Blanco-Velasco and Kenneth E. Barner, "Compressed Sensing Based Method for ECG Compression", *IEEE International Conference on Acoustics, Speech and Signal Processing* (ICASSP), PP. 761-764, 2018.

- M. Jongerden, A. Mereacre, H. Bohnenkamp, B. Haverkort and J.P. Katoen, "Computing Optimal Schedules of Battery Usage in Embedded Systems", *IEEE Transactions* on *Industrial Informatics*, vol.6, no.3, pp.276-286, 2010.
- Maxim Raginsky, Sina Jafarpour, Zachary T.Harmany, and Robert Calderbank, "Performance Bounds for Expander-Based Compressed Sensing in Poisson Noise", *IEEE Transactions on Signal Processing*, vol.59, no.9, September 2011.
- Michael A. Lexa, Mike E. Davies, and John S. Thompson, "Reconciling Compressive Sampling Systems for Spectrally Sparse Continuous-Time Signals", *IEEE Transactions on Signal Processing*, vol.60, no.1, pp.155-171, January 2012.
- Mile Petkovski, Sofija Bogdanova, Momcilo Bogdanov, "A Simple Adaptive Sampling Algorithm", 14th Telecommunications forum TELFOR, PP. 329-332, 2006.
- Qing Ling and Zhi Tian, "Decentralized Sparse Signal Recovery for Compressive Sleeping Wireless Sensor Networks", *IEEE Transactions on Signal Processing*, vol.58, no.7, pp.3816-3828, July 2010.
- Richard Baraniuk, Mark Davenport, Ronald DeVore, and Michael Wakin, "A Simple Proof of the Restricted Isometry Property for Random Matrices", *Constructive Approximation*, vol.28, no.3, pp.253-263, December 2008.
- Richard G. Baraniuk, Volkan Cevher, Marco F. Duarte, and Chinmay Hegde, "Model-Based Compressive Sensing", *IEEE Transactions on Information Theory*, vol.56, no.4, pp.1982-2001, April 2010.
- Sameer Kumar, Brooke Kadow, and Melissa Lamkin, "Challenges with the introduction of radio-frequency identification systems into a manufacturer's supply chain for a pilot study", *Enterprise Information Systems*, vol.5, no.2, pp.235-253, May 2011.
- Scott Pudlewski, Arvind Prasanna, and TommasoMelodia, "Compressed-Sensing-Enabled Video Streaming for Wireless Multimedia Sensor Networks", *IEEE* transactions on Moble Computing, 2011.
- Scott Pudlewski, Tommaso Melodia, and Arvind Prasanna, "Compressed-Sensing-Enabled Video Streaming for Wireless Multimedia Sensor Networks", *IEEE Transactions on Mobile Computing*, vol.11, no.6, pp.1060-1062, June 2012.
- Shancang Li, LidaXu, Xinheng Wang, and Jue Wang, "Integration of hybrid wireless networks in cloud services oriented enterprise information systems", *Enterprise Information Systems*, vol.6, no.2, pp.165-187, January 2012.
- Shaoting Zhang, Junzhou Huang, Hongsheng Li, and Dimitris N. Metaxas, "Automatic image annotation using group sparsity", *IEEE Transactions on Systems, Man, and Cybernetics, Part B: Cybernetics*, vol.42, no.1, pp.1-12, 2012.
- Skander Bensegueni and Abdelhak Bennia, "ECG Signal Compression Using a Sinusoidal Transformation of Principal Components", *International Journal of Software* engineering and its applications, Vol. 10, PP. 59-68, 2018.
- Sooyeon Shin, Taekyoung Kwon, Gil-Yong Jo, Youngman Park, H. Rhy,"An Experimental Study of Hierarchical Intrusion Detection for Wireless Industrial Sensor Networks", *IEEE Transactions on Industrial Informatics*, vol.6, no.4, pp.744-757, 2010.
- Surekha K.S. and B. P. Patil, "Transform Based Techniques for ECG Signal Compression", International *Journal of*

Signal Processing, Image Processing and Pattern Recognition, Vol. 11, PP. 6139-6143, 2018.

- Surekha K.S. and B.P. Patil, "ECG Signal Compression Using the High Frequency Components of Wavelet Transform", *International Journal of Advanced Computer Science and Applications*, Vol. 7, PP. 311-315, 2018.
- T. Blumensath and M. Davies, "Sampling theorems for signals from the union of finite-dimensional linear subspaces", *IEEE Transactions on Information Theory*, vol.55, no.4, pp.1872-2882, 2009.
- Vehbi C. Gungor, DilanSahin, TaskinKocak, SalihErgut, Concettina Buccella, Carlo Cecati, and Gerhard P. Hancke, "Smart Grid Technologies: Communication Technologies and Standards", *IEEE Transactions on Industrial Informatics*, vol.7, no.4, pp.529-539, November 2011.
- Weihua Wang, Jihong Zhao, HuaQu and Badong Chen,, "Convergene Performane an Analysis of an Apaptive Kernal Width MCC", *International Journal of Electronics and Communications*, Vol.(76), PP.71-76, 2017.
- Xi Chen, Zhuizhuan Yu, Hoyos S., Sadler B.M., Silva-Martinez J., "A Sub-Nyquist Rate Sampling Receiver Exploiting Compressive Sensing", *IEEE Transactions on Circuits and Systems I: Regular Papers*, vol.58, no.3, pp.507-520, March 2011.
- Zhaorui Liu, A. Y. Elezzabi, and H. Vicky Zhao, "Maximum Frame Rate Video Acquisition Using Adaptive Compressed Sensing", *IEEE Transactions on Circuits and Systems for Video Technology*, vol.21, no.11,pp.1704-1718, November 2011.
