

www.ijramr.com



International Journal of Recent Advances in Multidisciplinary Research Vol. 07, Issue 10, pp. 6320-6324, October, 2020

RESEARCH ARTICLE

A REVIEW ON FACTS DEVICES IN POWER SYSTEM FOR STABILITY ANALYSIS

* Miss Anupriya Pathak

Department of Electrical Engineering, University, Shri Krishna University, Chhatarpur (M.P.), India

ARTICLE INFO

ABSTRACT

Article History: Received 20th July, 2020 Received in revised form 16th August, 2020 Accepted 04th September, 2020 Published online 30th October, 2020

Keywords:

Voltage Stability, Dynamic Voltage, Transient Stability, Power System.

INTRODUCTION

The FACTS controllers offer a great opportunity to regulate the transmission of alternating current (AC), increasing or diminishing the power flow in specific lines and responding almost instantaneously to the stability problems. The potential of this technology is based on the possibility of controlling the route of the power flow and the ability of connecting networks that are not adequately interconnected, giving the possibility of trading energy between distant agents. Flexible Alternating Current Transmission System (FACTS) is a static equipment used for the AC transmission of electrical energy. It is meant to enhance controllability and increase power transfer capability. It is generally a power electronics based device. The FACTS devices can be divided in three groups, dependent on their switching technology: mechanically switched (such as phase shifting transformers), thyristor switched or fast switched, using IGBTs. While some types of FACTS, such as the phase shifting transformer (PST) and the static VAR compensator (SVC) are already well known and used in power systems, new developments in power electronics and control have extended the application range of FACTS. Furthermore, intermittent renewable energy sources and increasing international power flows provide new applications for FACTS. The additional flexibility and controllability of FACTS allow to mitigate the problems associated with the unreliable of supply issues of renewable. SVCs and STATCOM devices are well suited to provide ancillary services (such as voltage control) to the grid

*Corresponding author: Miss Anupriya Pathak,

Department of Electrical Engineering, University, Shri Krishna University, Chhatarpur (M.P.), India.

have been mainly used for solving various power system steady state control problems. Flexible AC transmission systems or FACTS are devices which allow the flexible and dynamic control of power systems. Enhancement of system stability using FACTS controllers has been investigated. This paper is aimed towards the benefits of utilizing FACTS devices with the purpose of improving the operation of an electrical power system. Performance comparison of different FACTS controllers has been discussed. In addition, some of the utility experience and semiconductor technology development have been reviewed and summarized. Applications of FACTS to power system studies have also been discussed.

In the last few years, power demand has increased substantially while the expansion of power

generation and transmission has been severely limited due to limited resources and environmental

restrictions. As a consequence, some transmission lines are heavily loaded and the system stability

becomes a power transfer-limiting factor. Flexible AC transmission systems (FACTS) controllers

and fault rid through capabilities which standard wind farms cannot provide Furthermore, FACTS reduce oscillations in the grid, which is especially interesting when dealing with the stochastic behavior of renewable.

CONTROL OF POWER SYSTEMS

Generation, Transmission, Distribution In any power system, the creation, transmission, and utilization of electrical power can be separated into three areas, which traditionally determined the way in which electric utility companies had been organized. These are illustrated in Figure 1 and are:

- Generation
- Transmission
- Distribution

Although power electronic based equipment is prevalent in each of these three areas, such as with static excitation systems for generators and Custom Power equipment in distribution systems (8), the focus of this paper and accompanying presentation is on transmission, i.e, moving the power from where it is generated to where it is utilized.

Power System Constraints As noted in the introduction, transmission systems are being pushed closer to their stability and thermal limits while the focus on the quality of power delivered is greater than ever. The limitations of the transmission system can take many forms and may involve power transfer between areas or within a single area or region and may include one or more of the following characteristics:



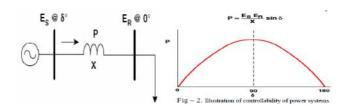
- Steady-State Power Transfer Limit Voltage Stability Limit Dynamic Voltage Limit Transient Stability Limit Power System Oscillation Damping Limit Inadvertent Loop Flow Limit Thermal Limit Short-Circuit Current Limit
- Others

Each transmission bottleneck or regional constraint may have one or more of these system-level problems. The key to solving these problems in the most cost-effective and coordinated manner is by thorough systems engineering analysis

Controllability of Power Systems To illustrate that the power system only has certain variables that can be impacted by control, we have considered here the power-angle curve, shown in Figure 2. Although this is a steady-state curve and the implementation of FACTS is primarily for dynamic issues, this illustration demonstrates the point that there are primarily three main variables that can be directly controlled in the power system to impact its performance. These are:

- Voltage
- Angle
- Impedance

We can also infer the point that direct control of power is a fourth variable of controllability in power systems. With the establishment of "what" variables can be controlled in a power system, the next question is "how" these variables can be controlled. The answer is presented in two parts: namely conventional equipment and FACTS controllers



Examples of Conventional Equipment For Enhancing Power System Control

- Series Capacitor -Controls impedance
- Switched Shunt-Capacitor and Reactor Controls voltage
- Transformer LTC -Controls voltage
- Phase Shifting Transformer -Controls angle
- Synchronous Condenser -Controls voltage
- Special Stability Controls-Focuses on voltage control but often include direct control of power
- Others (When Thermal Limits are Involved) Can included reconductoring, raising conductors, dynamic line monitoring, adding new lines, etc.

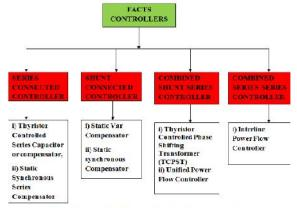


Figure 1: Classification of Facts Devices

Example of FACTS Controllers for Enhancing Power System Control

- Static Synchronous Compensator (STATCOM) -Controls voltage
- Static VAR Compensator (SVC) -Controls voltage
- Unified Power Flow Controller (UPFC)
- Convertible Series Compensator (CSC)
- Inter-phase Power Flow Controller (IPFC)
- Static Synchronous Series Controller (SSSC)
- Each of the above mentioned controllers have impact on voltage, impedance, and/or angle (and power)
- Thyristor Controlled Series Compensator (TCSC)-Controls impedance
- Thyrist or Controlled Phase Shifting Transformer (TCPST)-Controls angle
- Super Conducting Magnetic Energy Storage (SMES)-Controls voltage and power

Advantages of Control of Power Systems Once power system constraints are identified and through system studies viable solutions options are identified, the benefits of the added power system control must be determined. The following offers a list of such benefits:

- Increased Loading and More Effective Use of Transmission Corridors
- Added Power Flow Control
- Improved Power System Stability
- Increased System Security
- Increased System Reliability
- Added Flexibility in Starting New Generation
- Elimination or Deferral of the Need for New Transmission Lines

Advantages of utilizing FACTS devices: The benefits of utilizing FACTS devices in electrical transmission systems can be summarized as follows

- Better utilization of existing transmission system assets
- Increased transmission system reliability and availability
- Increased dynamic and transient grid stability and reduction of loop flows
- Increased quality of supply for sensitive industries
- Environmental benefits Better utilization of existing transmission system assets.

International Journal of Recent Advances in Multidisciplinary Research

Classification There are different classifications for the FACTS devices: Depending on the type of connection to the network FACTS devices can differentiate four categories

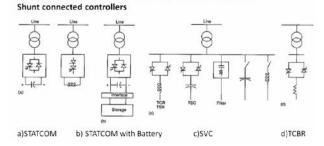
- Serial controllers
- Derivation controllers
- Serial to serial controllers
- Serial-derivation controllers

Depending on technological features, the FACTS devices can be divided into two generations

- First generation: used thyristors with ignition controlled gate (SCR).
- Second generation: semiconductors with ignition and extinction controlled by gate (GTO's, MCTS, IGBTS, IGCTS, etc).

These two classifications are independent, existing for example, devices of a group of the first classification that can belong to various groups of the second classification. The main difference between first and second generation devices is the capacity to generate reactive power and to interchange active power. The first generation FACTS devices work like passive elements using impedance or tap changer transformers controlled by thyristors. The second generation FACTS devices work like angle and module controlled voltage sources and without inertia, based in converters, employing electronic tension sources (three-phase inverters, auto-switched voltage sources, synchronous voltage sources, voltage source control) fast proportioned and controllable and static synchronous voltage and current sources

Basic FACTS Controllers Single Line Diagram



FIRST GENERATION OF FACTS

Static VAR Compensator (SVC): A static VAR compensator (or SVC) is an electrical device for providing fast-acting reactive power on high-voltage electricity transmission networks. SVCs are part of the Flexible AC transmission system device family, regulating voltage and stabilising the system. The term "static" refers to the fact that the SVC has no moving parts (other than circuit breakers and disconnects, which do not move under normal SVC operation). Prior to the invention of the SVC, power factor compensation was the preserve of large rotating machines such as synchronous condensers. The SVC is an automated impedance matching device, designed to bring the system closer to unity power factor. If the power system's reactive load is capacitive (leading), the SVC will use reactors (usually in the form of Thyristor-Controlled Reactors) to consume VARs from the system, lowering the system voltage. Under inductive (lagging) conditions, the capacitor banks are automatically switched in, thus providing a higher system voltage. They also

may be placed near high and rapidly varying loads, such as arc furnaces, where they can smooth flicker voltage. It is known that the SVCs with an auxiliary injection of a suitable signal can considerably improve the dynamic stability performance of a power system. It is observed that SVC controls can significantly influence nonlinear system behavior especially under high-stress operating conditions and increased SVC gains.

Thyristor-Controlled Series Capacitor (TCSC) TCSC controllers use thyristor-controlled reactor (TCR) in parallel with capacitor segments of series capacitor bank. The combination of TCR and capacitor allow the capacitive reactance to be smoothly controlled over a wide range and switched upon command to a condition where the bidirectional thyristor pairs conduct continuously and insert an inductive reactance into the line. TCSC is an effective and economical means of solving problems of transient stability, dynamic stability, steady state stability and voltage stability in long transmission lines. TCSC, the first generation of FACTS, can control the line impedance through the introduction of a thyristor controlled capacitor in series with the transmission line. A TCSC is a series controlled capacitive reactance that can provide continuous control of power on the ac line over a wide range. The functioning of TCSC can be comprehended by analyzing the behavior of a variable inductor connected in series with a fixed capacitor.

Thyristor-Controlled Phase Shifter (TCPS) In a TCPS control technique the phase shift angle is determined as a nonlinear function of rotor angle and speed. However, in real-life power system with a large number of generators, the rotor angle of a single generator measured with respect to the system reference will not be very meaningful.

SECOND GENERATION OF FACTS

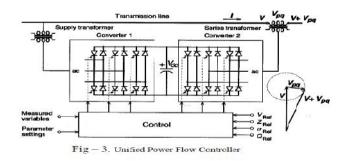
Static Compensator (STATCOM): The emergence of FACTS devices and in particular GTO thyristor-based STATCOM has enabled such technology to be proposed as serious competitive alternatives to conventional SVC (21) A static synchronous compensator (STATCOM) is a regulating device used on alternating current electricity transmission networks. It is based on a power electronics voltage-source converter and can act as either a source or sink of reactive AC power to an electricity network. If connected to a source of power it can also provide active AC power. It is a member of the FACTS family of devices. Usually a STATCOM is installed to support electricity networks that have a poor power factor and often poor voltage regulation. There are however, other uses, the most common use is for voltage stability. From the power system dynamic stability viewpoint, the STATCOM provides better damping characteristics than the SVC as it is able to transiently exchange active power with the system. Static Synchronous Series Compensator (SSSC) This device work the same way as the STATCOM. It has a voltage source converter serially connected to a transmission line through a transformer. It is necessary an energy source to provide a continuous voltage through a condenser and to compensate the losses of the VSC. A SSSC is able to exchange active and reactive power with the transmission system. But if our only aim is to balance the reactive power, the energy source could be quite small. The injected voltage can be controlled in phase and magnitude if we have an energy source that is big enough for the purpose. With reactive power compensation only the

voltage is controllable, because the voltage vector forms 90° degrees with the line intensity. In this case the serial injected voltage can delay or advanced the line current. This means that the SSSC can be uniformly controlled in any value, in the VSC working slot.

Unified Power Flow Controller (UPFC) A unified power flow controller (UPFC) is the most promising device in the FACTS concept. It has the ability to adjust the three control parameters, i.e. the bus voltage, transmission line reactance, and phase angle between two buses, either simultaneously or independently. A UPFC performs this through the control of the in-phase voltage, quadrature voltage, and shunt compensation. The UPFC is the most versatile and complex power electronic equipment that has emerged for the control and optimization of power flow in electrical power transmission systems. It offers major potential advantages for the static and dynamic operation of transmission lines. The UPFC was devised for the real-time control and dynamic compensation of ac transmission systems, providing multifunctional flexibility required to solve many of the problems facing the power industry. Within the framework of traditional power transmission concepts, the UPFC is able to control, simultaneously or selectively, all the parameters affecting power flow in the transmission line. Alternatively, it can independently control both the real and reactive power flow in the line unlike all other controllers.

TYPES OF NETWORK CONNECTION

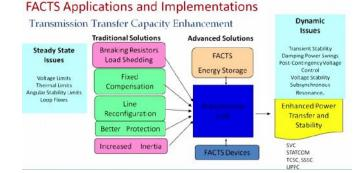
Serial controllers. It can consist of a variable impedance as a condenser, coil, etc or a variable electronics based source at a fundamental frequency. The principle of operation of all serial controllers is to inject a serial tension to the line. A variable impedance multiplied by the current that flows through it represents the serial tension. While the tension is in quadrature with the line current the serial controller only consumes reactive power; any other phase angle represents management of active power. A typical controller is Serial Synchronous Static Compensator (SSSC).



Controllers in derivation. As it happens with the serial controller, the controller in derivation can consist of a variable impedance, variable source or a combination of both. The operation principle of all controllers in derivation is to inject current to the system in the point of connection. A variable impedance connected to the line tension causes variable current flow, representing an injection of current to the line. While the injected current is in quadrature with the line tension, the controller in derivation only consumes reactive power; any other phase angle represents management of active power. A typical controller is Synchronous Static Compensator (STATCOM).

Serial-serial Controllers: This type of controllers can be a combination of coordinated serial controllers in a multiline transmission system. Or can also be an unified controller in which the serial controllers provide serial reactive compensation for each line also transferring active power between lines through the link of power. The active power transmission capacity, that present a unified serial controller or line feed power controller, makes possible the active and reactive power flow balance and makes the use of transmission bigger. In this case, the term "unified" means that the DC terminals of the converters of all the controllers are connected to achieve a transfer of active power between each other. A typical controller is the Interline Power Flow Compensator (IPFC).

Serial-derivation Controllers: This device can be a combination of serial and derivations controllers separated, coordinately controlled or a unified power flow controller with serial and derivation elements. The principle of operation of the serial-derivation controllers is to inject current to the system through the component in derivation of the controller, and serial tension with the line utilizing the serial component. When the serial and derivation controllers are unified, they can have an exchange of active power between them through their link. A typical controller is Unified Power Flow Controller (UPFC), which incorporating function of a filtering and conditioning becomes a Universal Power Line Conditioner (UPLC).



FACTS APPLICATIONS TO STEADY STATE POWER SYSTEM PROBLEMS: For the sake of completeness of this review, a brief overview of the FACTS devices applications to different steady state power system problems is presented in this section. Specifically, applications of FACTS in optimal power flow and deregulated electricity market will be reviewed. FACTS Applications to Optimal Power Flow In the last two decades, researchers developed new algorithms for solving the optimal power flow problem incorporating various FACTS devices (11). Generally in power flow studies, the thyristor controlled FACTS devices, such as SVC and TCSC, are usually modeled as controllable impedance (4, 9, 10, 12-14). However, VSC-based FACTS devices, including IPFC and SSSC, shunt devices like STATCOM, and combined devices like UPFC, are more complex and usually modeled as controllable sources (4, 9,13-17, 20). The Interline Power Flow Controller (IPFC) is one of the voltage source converter(VSC) based FACTS Controllers which can effectively manage the power flow via multi-line Transmission System.

FACTS Applications to Deregulated Electricity Market: Nowadays, electricity demand is rapidly increasing without major reinforcement projects to enhance. power transmission networks.

	Load Flow Control	Voltage Control	Transiert Stability	Dynamic Stability	
SVC	0	000	۵	00	O
STATCOM	0	000	00	00	00 Bet
TCSC	00	0	000	00	000+
UPFC	000	000	00	00	

Table 1. Technical benefits of the main FACTS devices

Also, the electricity market is going toward open market and deregulation creating an environment for forces of competition and bargaining. FACTS devices can be an alternative to reduce the flows in heavily loaded lines, resulting in an increased load ability, low system loss, improved stability of the network, reduced cost of production, and fulfilled contractual requirements by controlling the power flows in the network. Generally, the changing nature of the electricity supply industry is introducing many new subjects into power system operation related to trading in a deregulated competitive market. Commercial pressures on obtaining greater returns from existing assets suggests an increasingly important role for dynamic network management using FACTS devices and energy storage as an important resource in generation, transmission, distribution, and customer service. There has been an increased use of the FACTS devices applications in an electricity market having pool and contractual dispatches.

APPLICATIONS AND TECHNICAL BENEFITS OF FACTS: The technical benefits of the principal for dynamic applications of FACTS in addressing problems in transient stability, dampening, post contingency voltage control and voltage stability are summarized in Table-1. FACTS devices are required when there is a need to respond to dynamic (fastchanging) network conditions. The conventional solutions are normally less expensive than FACTS devices, but limited in their dynamic behavior. It is the task of the planners to identify the most economic solution.

Conclusion

The essential features of FACTS controllers and their potential to improve system stability is the prime concern for effective & economic operation of the power system. The location and feedback signals used for design of FACTS-based damping controllers were discussed. The coordination problem among different control schemes was also considered. Performance comparison of different FACTS controllers has been reviewed. The likely future direction of FACTS technology, was discussed. In addition, utility experience and major real-world installations and semiconductor technology development have been summarized. A brief review of FACTS applications to optimal power flow and deregulated electricity market has been presented.

REFERENCES

- Abdel-Moamen M. A. and N. P. Padhy, "Optimal Power Flow Incorporating FACTS Devices Bibliography and Survey", IEEE PES Transmission and Distribution Conference and Exposition, 7–12 September 2003, vol. 2,pp. 669 – 676.
- Components", IEEE Trans. PWRD, 8(3)(1993), pp. 1420–1429.
- Gyugyi, L. K. K. Sen, and C. D. Schauder, "The Interline Power Flow Controller Concept: a New Approach to Power Flow Management in Transmission Systems", IEEE Trans. PWRD, 14(3)(1999), pp. 1115–1123.
- Hingorani N. G. and Gyugyi, L. 2000. Understanding FACTS: Concepts and Technology of Flexible AC Transmission Systems. New York: IEEE Press.
- Hingorani, N. G. 1991. "FACTS-Flexible AC Transmission System", Proceedings of 5th International Conference on AC and DC Power Transmission-IEE Conference Publication 345, pp. 1–7.
- Hingorani, N. G. 1993. "Flexible AC Transmission", IEEE Spectrum, April, pp. 40–45.
- Hingorani, N. G. 1988. "High Power Electronics and Flexible AC Transmission System", IEEE Power Engineering Review, July
- Mathur R. M. and Basati, R. S. 2002. Thyristor- Based FACTS Controllers for Electrical Transmission Systems. IEEE Press Series in Power Engineering.
- Nabavi-Niaki A. and M. R. Iravani, 1996. "Steady-State and Dynamic Models of Unified Power Flow Controller (UPFC) for Power System Studies", IEEE Transactions on Power Systems, 11(4), pp. 1937–1943.
- Noroozian M. and G. Andersson, "Power Flow Control by Use of Controllable Series.
- Sauer P. W. and Pai, M. A. 1998. Power System Dynamics and Stability. Prentice Hall.
- Smith, J. R. Andersson, G. and Taylor, C. W. 1986. "Annotated Bibliography on Power System Stability Controls:", IEEE Trans. on PWRS, 11(2)(1996), pp. 794– 800.
- Ying Xiao, Y. H. Song, and Y. Z. Sun, "Power Flow Control Approach to Power Systems With Embedded FACTS Devices", IEEE Trans. on PWRS, 17(4)(2002), pp. 943– 950
- Yong Hua Song and Allan T. Johns, Flexible AC Transmission Systems (FACTS). London, UK: IEE Press, 1999.
- Yu, Y. N. 1983. Electric Power System Dynamics. Academic Press.
